SEGMENTING & BLENDING Level C Week 1



c aaannn can

Put a finger on the dot. Say the beginning <u>sound</u>. Next, smoothly blend the sounds (aaaannn not aaa-nnn). Last, read the word.

Days 2 & 3

can man

Put a finger on the dot. Read the words from left-to-right. Circle words read correctly. Complete the practice activity. Day 4


get the map

Read each phrase or sentence.
The goal is for the reading to sound smooth and connected instead of choppy.

DAY **1** Ask your child to place a finger on the dot under the letter as the letter sound is said. Next, have your child smoothly blend the word family. Then, have your child read the whole word. Last, have your child match the words and pictures.

S •	ooobbb	sob
	aaappp	lap •
r	ooottt	rot
f	OOOXXX	fox
h	aaammm	ham

Draw lines to match the words and pictures.



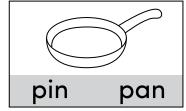
DAY

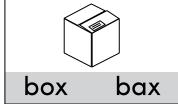
2

Ask your child to place a finger on the dot under each word as the word is read. Always move from left to right. Circle all the words your child reads correctly. Then do the activity for the day. Circle the word that correctly matches the picture.

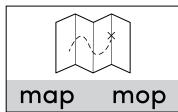
cop fog had sob yam rag tan

Circle the word that matches the picture.









DAY

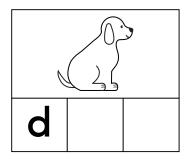
3

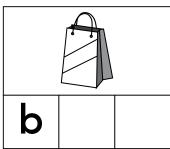
Ask your child to place a finger on the dot under each word as the word is read. Always move from left to right. Circle all the words your child reads correctly. Then do the activity for the day. Write the missing letters to complete each word.

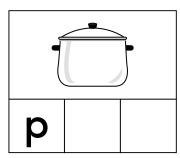
map top lot has rob wag sod

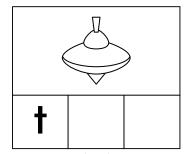
job pad jab cot mom pal at

Write the missing letters.









PICTURE KEY: dog, bag, pot, top

DAY

Have your child read each phrase or sentence. The goal is for your child's reading to sound smooth and connected like talking. Try to eliminate choppy, word-by-word reading. "The hat fit," not "The...hat...fit." Then do the activity for the day.

off the top

Dad jogs.


in the bag

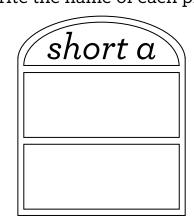
We had it.

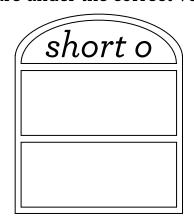
on the map

Write the name of each picture under the correct vowel sound.

got a job







PICTURE KEY: tag, fox, hop, man **Segmenting & Blending Fluency** Level C • Week 1

© Second Story Window